Dominican Republic


NVEST IN THE DR Simply bRight

NANOG Conference Santo Domingo, Dominican Republic January 26, 2009

His Excellency President Leonel Fernandez R.



















Dominican Republic: "Your Bridge to Prosperity"





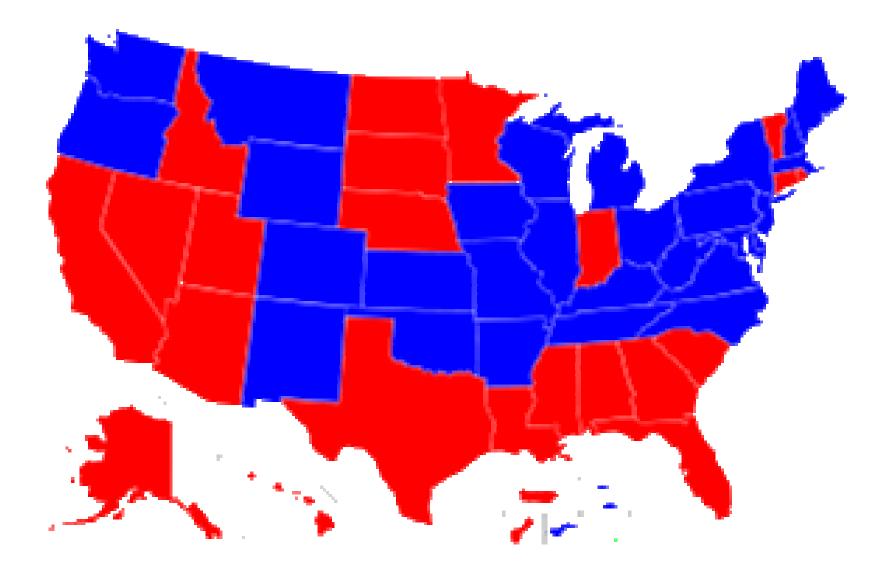




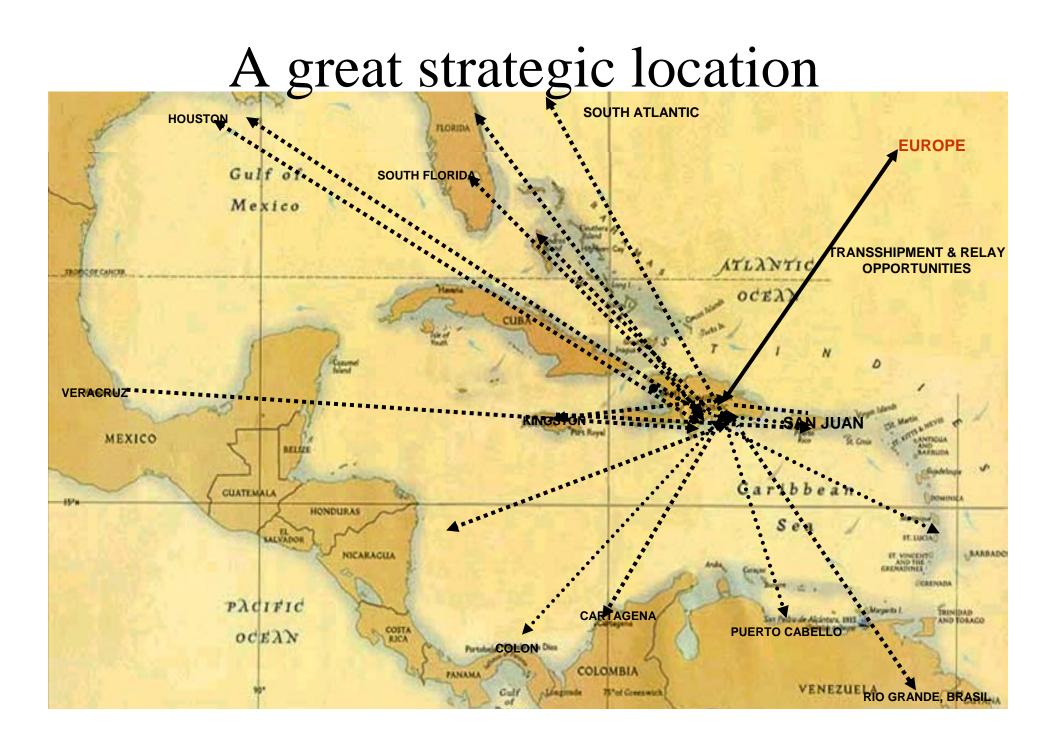


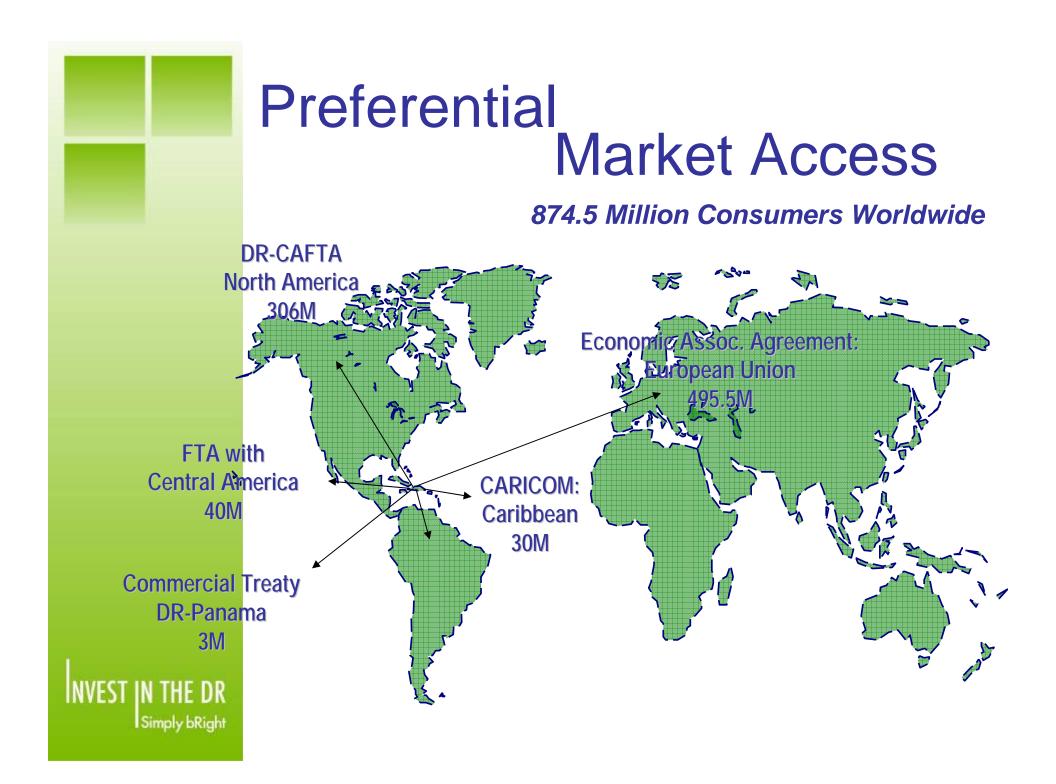


































Transportation

• 12 seaports with distribution to Atlantic and Pacific Oceans, including a US\$300 Million recent DP World Ports, with the most advanced infrastructure of the Caribbean and CSI Certified.


- Excellent highway system connecting all major cities.
- 7 International Airports.
- More than 90 daily flights to United States and Europe.



COMMUNICATIONS







Communications Infrastructure

- Over 7.0 Million of cable and wireless lines.
- Over 300,000 internet connections.
- Lowest cost in Latin America for high speed (T1) line connection.
- Main cities connected through optical fiber rings.
- Industry growth (2008): 15.7%









A High-Efficiency Ecosystem for Development



www.pcsd.com.do







The Network Access Point or NAP of the Caribbean a joining point for networks and interconnection of Internet



CALL CENTER







Call/Contact Centers Agents & Seats / 2002-2008



Source: National Free Zone Council (CNZFE) Dominican Republic Export & Investment Center (CEI-RD)



Agents





Nearshore beats Farshore

	India (Mumbai)	Dominican Republic (Santo Domingo)
Travel Time		
Miami	18 hours	2 hours
New York City	15 hours	3.5 hours
Dallas	18 hours	4 hours
Los Angeles	20.5 hours	6 hours
Time Zone Difference		
New York City / Miami Dallas Los Angeles	-9.5 hours -10.5 hours -12.5 hours	same time zone -1 hour difference -2 hour difference

Source: GeniSource Nearshore IT Solutions.

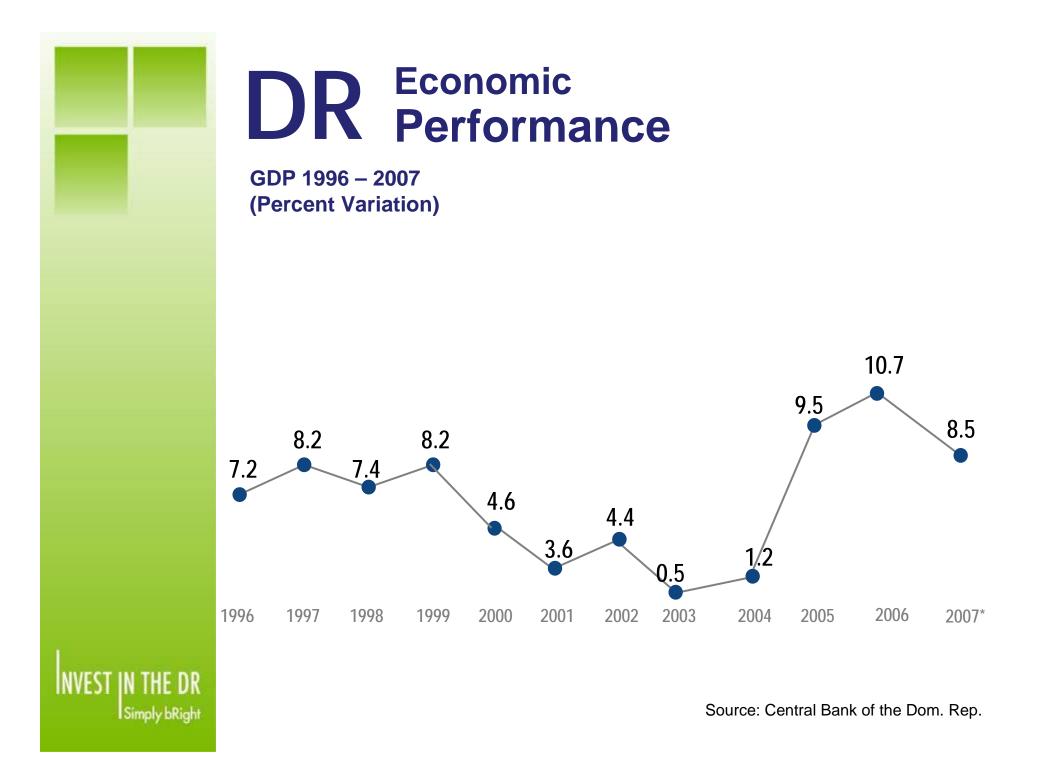




DR at a Glance 2007

- Population: 9.5 million
- Extension: **48,442 sq. kms2.**
- Climate: Tropical
- GDP per Capita: **US\$4,406.04**
- GDP Growth Rate: 8.5%
- Unemployment rate: **15.5%**
- Inflation rate: 4.52%

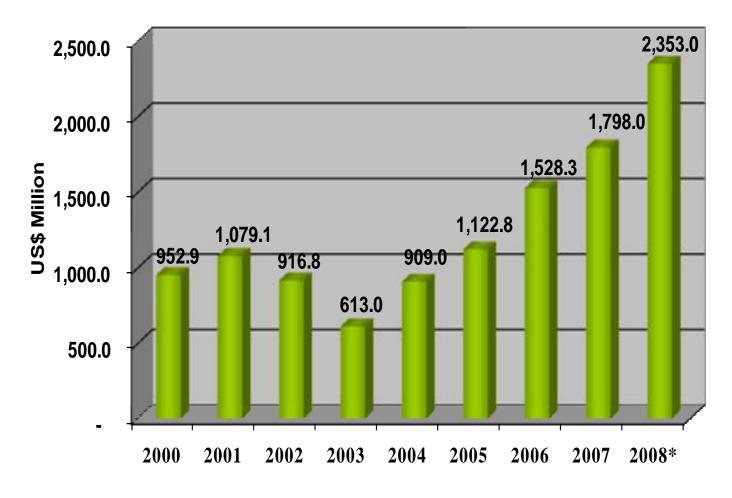






Global Foreign Investment

2000-2007 / Jan-Sept 2008 Total: US\$ 11,272.8 Million



Source: Export and Investment Center (CEI-RD) & the Central Bank of the Dom. Rep. *2008 Jan-Sept Preliminary figures



Why DR?

- Stable economic and political environment
- FDI Friendly environment
- Sound legal framework for foreign investment
- Preferential market access to the United States, Europe, Central America and the Caribbean
- Customized Training
- Abundance of competitive, experienced and qualified labor force
- Modern transportation infrastructure
- Advanced and reliable telecommunication infrastructure
- Supporting Industries & services Competitive costs for doing business
- Nearshore location
- Quality Life Standards





Bright People

- Globally competitive wages
- 78% of population under the age of 30.
- Predominant bilingual work force
- The D.R. has 30 universities and 369 training centers
- Flexible work force and ethics
- Engineering talent
- Willingness to learn
- Absenteeism rate per labor secretariat is less than 3%
- Turnover rate is less than 2.5%



















Eddy Martínez

emartinez@cei-rd.gov.do www.investinthedr.com











