

Metric-Based Traffic Engineering: Panacea or Snake Oil? A Real World Study.

Arman Maghbouleh am@cariden.com

NANOG 27 Phoenix, Arizona

www.cariden.com

(c) cariden technologies

Where is Reality?

Fortz et al.

"[W]e can find [OSPF] weight settings ...[that] get within a few percent of the best possible with general routing, including MPLS."

- (IEEE 2002)

Lorenz et al.

"Source invariant routing can be significantly worse than than per-flow routing." - (DIMACS 2001)

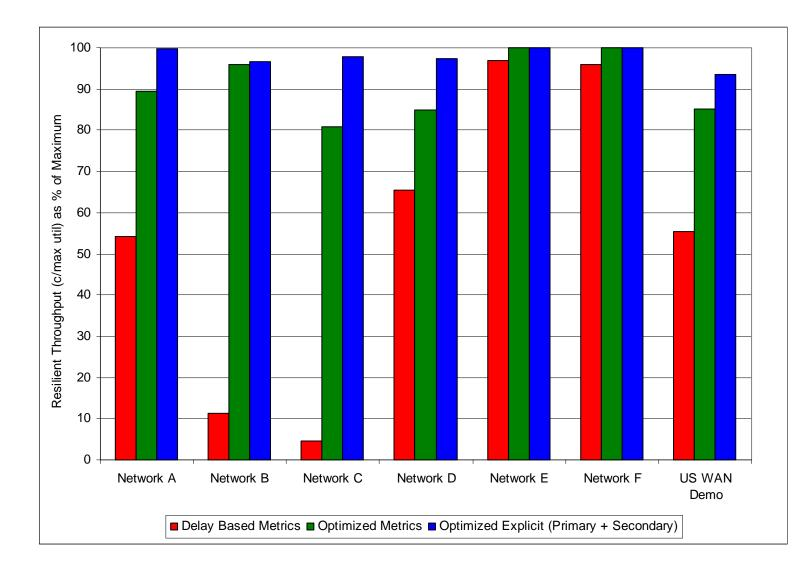
"[W]eight setting for OSPF cannot replace MPLS as a traffic engineering tool."

- (IETF-RR list 2001)

This Talk

- Six real networks
- Minimize Maximum Utilization
 - UNDER ALL POSSIBLE SINGLE-CIRCUIT FAILURES
- Compare
 - Theoretical-Optimal
 - Optimized Explicit Routing
 - Optimized Metrics
 - Delay-based Metrics

Results (Preview)



Rendered January 29, 2003

Conclusions (Preview)

- Metric optimization close to theoretical optimal
- Limitations are real
 - ... but didn't affect the bottom-line significantly
- TE is trivial for some topologies
- Speculation: Effects of limitations is limited because operators already design networks with OSPF limitations in mind

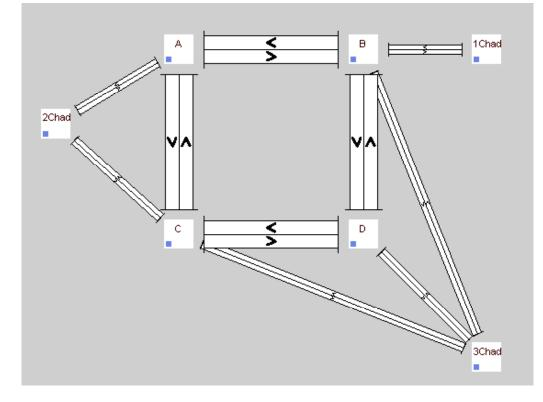
Outline

- Introduction
 - Networks
 - Routing Models
- Results & Analysis
 - Numerical Results
 - Examples of Limitations
- MPLS Notes
- Conclusion

Networks

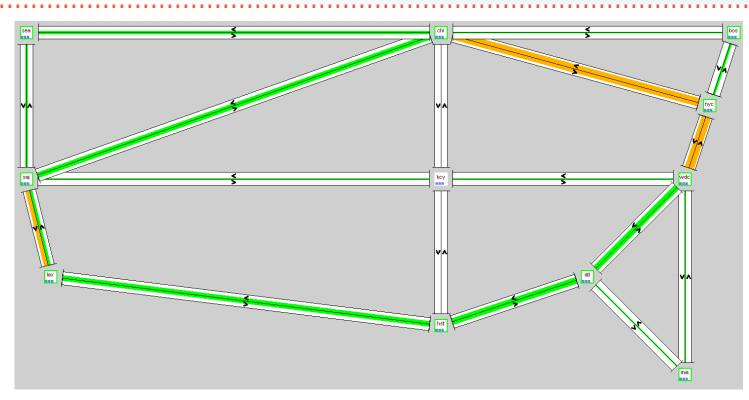
- Tier 1, tier 2, content-delivery network
- Global, U.S., Europe
- Some already deployed MPLS (that is, measured traffic matrix versus estimated traffic matrix)
- Five operational, one proposed
- Topologies
 - Modified Hub & Spoke (see representative plot)
 - Typical U.S. Meshes (see representative plot)
 - Global Mesh (not reproduced for reasons of confidentiality)

Modified Hub-&-Spoke



- High capacity simple core
- Peripheral nodes connected
 - Singly, doubly, and infrequently triply

Typical U.S. Backbone



- Three+ paths across country
- Elephants and mice demands

Plot Legend

- White squares represent sites (PoPs)
- Small blue squares represent routers
- Lines are physical links
- Thickness represents capacity
- Color & fill thickness represents utilization
 - (red >90%, orange >75% failure)
- Blue arrows represent paths
 - (solid for normal, dashed for failure)
- X represent failure locations

Global Meshes

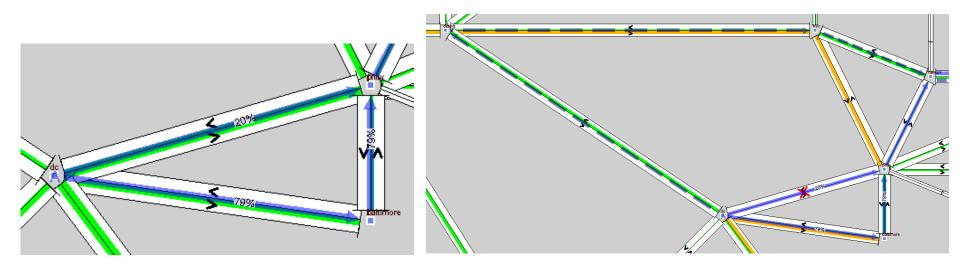
- No prototype shown for reasons of confidentiality
- Combinations of meshes, rings,...
 - Topology bottlenecks across oceans
- Large range of capacities
 - (e.g. OC-3 to OC-192)

Outline

- Introduction
 - Networks
 - Routing Models
- Results & Analysis
 - Numerical Results
 - Examples of Limitations
- MPLS Notes
- Conclusion

Theoretical Optimal

- Result of multicommodity flow optimizations
- No shortest-path limitation
 - I.e., possibly source-based routing

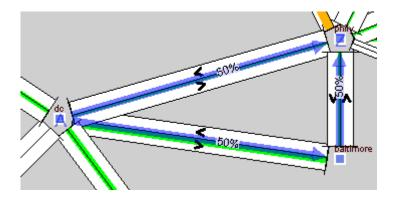


Arbitrary Splits of Demands Routing changed on failure

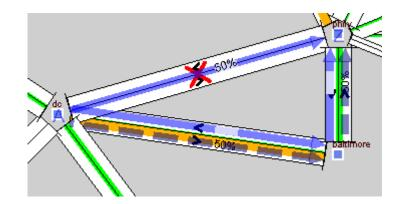
*Real case used with permission.

Shortest-Path Metric Routing

- OSPF, IS-IS
- 1/n Equal-Cost Multipath
- Single set of metrics for all failures



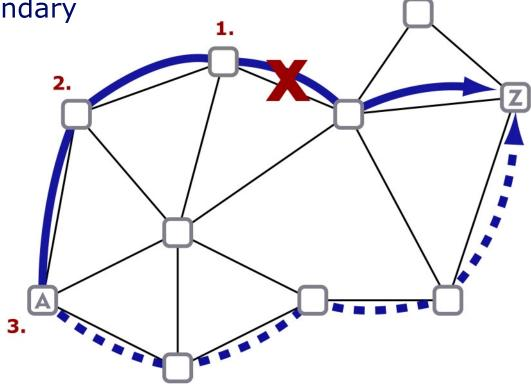
Equal splits on ECMP



Metrics not change after failure

Explicit Routing

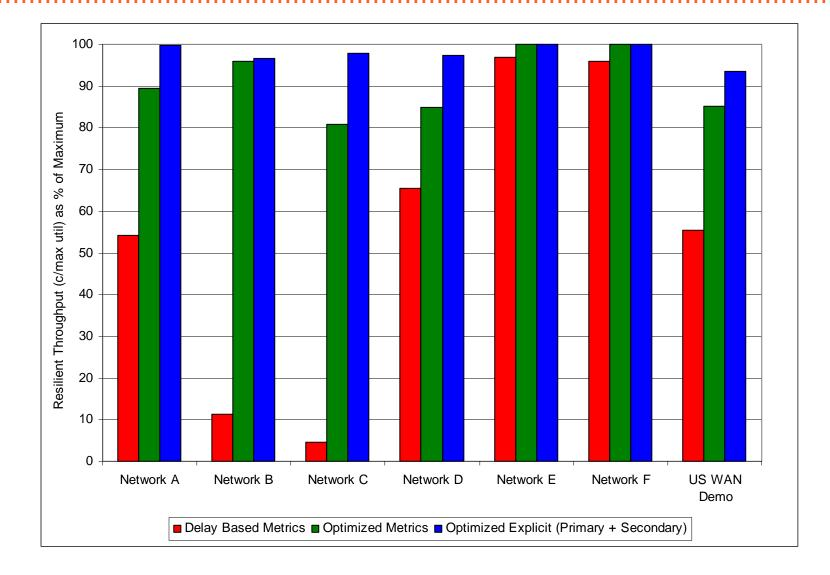
- A primary and secondary path for each source-destination pair
 - Link-diverse secondary



Outline

- Introduction
 - Networks
 - Routing Models
- Results & Analysis
 - Numerical Results
 - Examples of Limitations
- MPLS Notes
- Conclusion

Results



Rendered January 29, 2003

Results (in text)

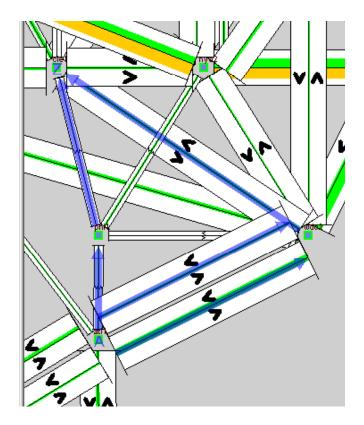
- Can optimize SPF metrics within 80%-95% of maximum theoretical efficiency
- ... trivially at 100% for simple topologies
- Explicit routing around 95%
- Metrics based on delay perform poorly with wide range of capacities

Analysis

- ECMP 1/n split inappropriate
 - Parallel links different capacities
 - Approximately parallel links
 - See the "Dissimilar Parallels" and "Tri-ECMP" examples
- One set of metrics limits failure response
 - See the "Escape Failure" example

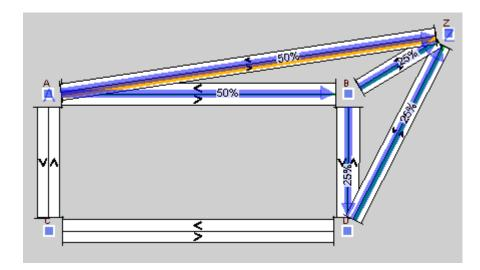
"Dissimilar Parallels" Example

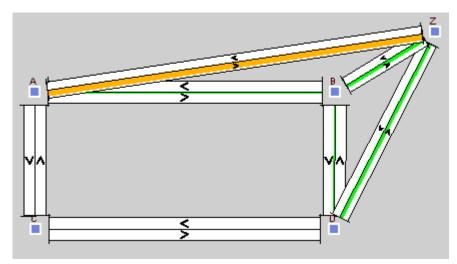
- ECMP for ATL-DC-CLE (2xOC-48) ATL-Philly-CLE (OC-12)
- If bottleneck region, 1/n split not advisable
- In practice, not see OC-12 in parallel with OC-48 in bottleneck regions



*Real case used with permission.

Tri-ECMP Example

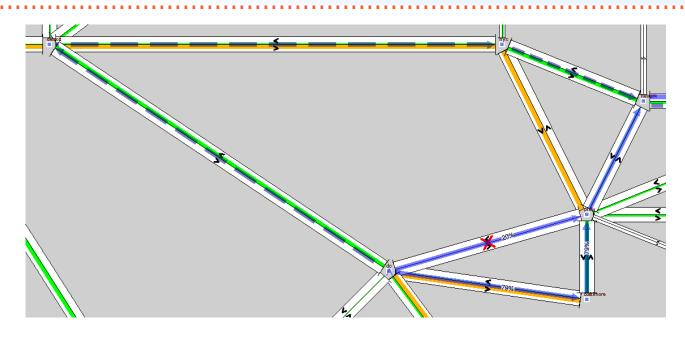




- 50/50 split at source the second 50% then split in 2
- Top link overloaded
- Would want 1/3, 2/3 split at source
- 1/n ECMP results in uneven load-balancing

*Example from Lorenz et al. 2001. Not from a real network.

"Escape Failure" Example



- Plot shows theoretically optimal
- Bottleneck in DC-Philly-Baltimore triangle
- Want load-balancing under normal
- Need to get out of congested region when link is down
- Can't do that with OSPF
 - All traffic would've moved to remaining ECMP

*Real case used with permission.

Rendered January 29, 2003

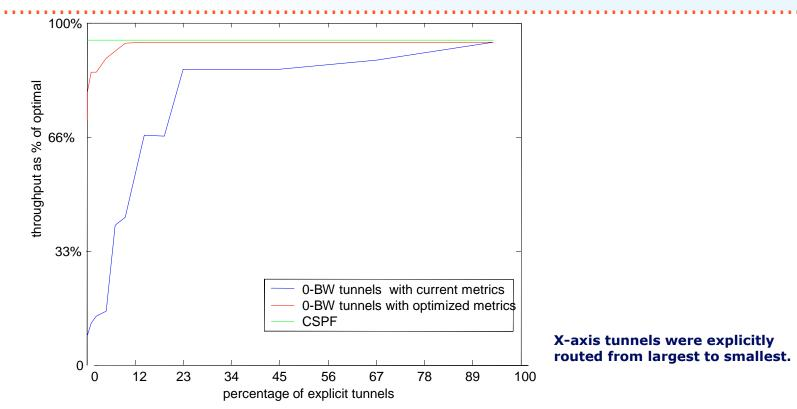
Outline

- Introduction
 - Networks
 - Routing Models
- Results & Analysis
 - Numerical Results
 - Examples of Limitations
- MPLS Notes
- Conclusion

MPLS Bashing?

- No.
- MPLS provides multiple routing options
 - Constraint-Based Routing
 - Very efficient (in our experience)
 - May be an operational pain (non-deterministic etc.)
 - LDP, RSVP with 0-bandwidth are SPF
 - Can take advantage of scalability of metric-based TE
 - Explicit Routing
 - Offline strategic, online tactical
 - Hybrids
- Other Features
 - Traffic matrix available out-of-the-box
 - Hot standby, Fast reroute

Hybrid: SPF-Explicit



- Metric optimization + explicit routes as needed "We expect this is not an unreasonable approach." -Randy Bush
 - Also: Ben-Ameur et al. France Telecom, draft-wang-te-hybrid-approach-00.txt
- Few tunnels explicit if start with good metrics

*Real case used with permission.

Rendered January 29, 2003

Outline

- Introduction
 - Networks
 - Routing Models
- Results & Analysis
 - Numerical Results
 - Examples of Limitations
- MPLS Notes
- Conclusion

Conclusions (Preview)

- Metric optimization close to theoretical optimal
- Limitations are real
 - ... but didn't affect the bottom-line significantly
- TE is trivial for some topologies
- Speculation: Effects of limitations is limited because operators already design networks with OSPF limitations in mind

References

- B. Fortz, J. Rexford, and M. Thorup, "Traffic Engineering With Traditional IP Routing Protocols" in IEEE Communications Magazine, October 2002.
- D. Lorenz, A. Ordi, D. Raz, and Y. Shavitt, "How good can IP routing be?", DIMACS Technical Report 2001-17, May 2001.
- Cariden "IGP Traffic Engineering Case Study", Cariden Technologies, Inc., October 2002.
- B. Fortz and M. Thorup, "Internet traffic engineering by optimizing OSPF weights" in Proceedings of IEEE INFOCOM, March 2000.
- B. Fortz and M. Thorup, "Optimizing OSPF/IS-IS weights in a changing world" IEEE Journal on Selected Areas in Communications, volume 20, pp. 756-767, May 2002.
- L. S. Buriol, M. G. C. Resende, C. C. Ribeiro, and M. Thorup, "A memetic algorithm for OSPF routing" in Proceedings of the 6th INFORMS Telecom, pp. 187188, 2002.
- M. Ericsson, M. Resende, and P. Pardalos, "A genetic algorithm for the weight setting problem in OSPF routing" J. Combinatorial Optimization, volume 6, no. 3, pp. 299-333, 2002.
- W. Ben Ameur, N. Michel, E. Gourdin et B. Liau. Routing strategies for IP networks. Telektronikk, 2/3, pp 145-158, 2001.

Acknowledgments

- Andrew Lange (Cable & Wireless/Exodus)
- Thomas Telkamp (Global Crossing)
- Clarence Filsfils (Cisco)
- Jennifer Rexford (AT&T Labs)